# ACHAT5

Jürgen Schaffhausen

# VINCAM @ AOI INFORMATION, VERSIONS, OPTIONS


#### VinCam overview

- VinCam Standard (different size variants)
  - 4 axis portal X,Y,Z,Phi
  - Z-axis for different PCB thickness and warpage
  - Safety housing with light curtain (safety light grid)
- VinCam Fast (option)
  - fast drive units, safety housing necessary
- VinCam Remote (option)
  - Remote control of a VinCam-Station



# VinCam standard 3 axis (old)

### X, Y, Phi axis portal

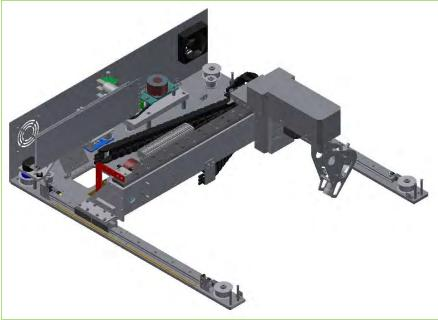




# VinCam with Z-axis option (new: Standard 4 axis)

#### X, Y, Z, Phi (4- axis portal)







#### VinCam camera head with Z-axis

#### Z axis drive unit

- Z axis for
  - different PCB thickness
  - compensation of warpage



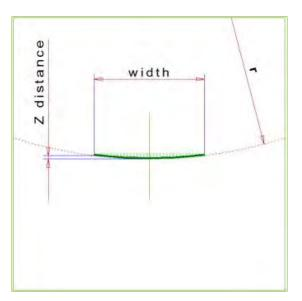


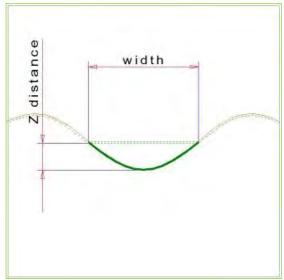
# VinCam Z axis height models (compensation of warpage)

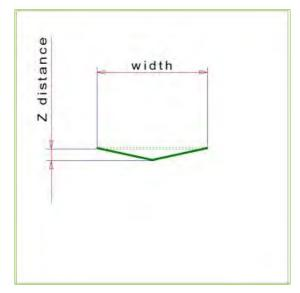
cycle

sinus

linear









# VinCam safety housing

#### ACHAT5 PCB-handling AOI-buffer with reject conveyor





# VinCam on Siemens/ASYS TRM conveyor

#### standard



#### safety housing





# VinCam on ACHAT5 conveyor

#### standard

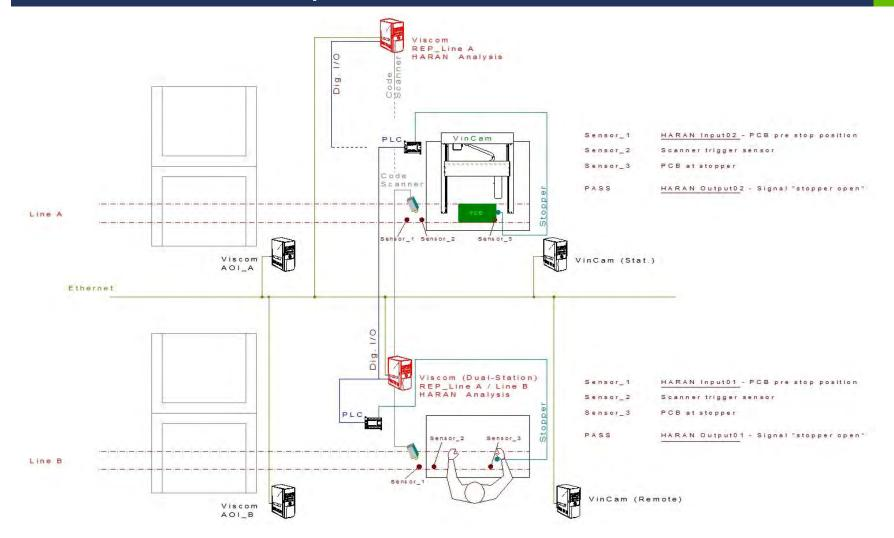


#### safety housing





# VinCam remote option (Example: Remote station @ Viscom)





#### VinCam functions

- Automated classification tool (at AOI-repair-station)
- MOI-funktion for semi automated "Manual Optical Inspection"
- View of images despite rotated camera position always from the front
- Z-axis for compensation of PCB thickness and warpage
- Snapshots of camera window with pushing on key (bitmap-formats)
- Product-specific parameters can complement AOI information
- Automatic calibration of system parameters (mechanical geometries)



#### VinCam calbration


- Calibration tool (with AOI glass calibration plate)
  - X/Y Offsets in a grid of 90°
     (Camera-focus point to fiducial mark cross)
  - Position of stopper (PCB stopper edge)
  - Angular offset between the axes
  - Angular offset between VinCam and fixed PCB transport rail (Parallelism of the X axis to the fixed PCB transport rail)
  - Dimensions of the linear axes (encoder resolution)



# VinCam – sample pictures

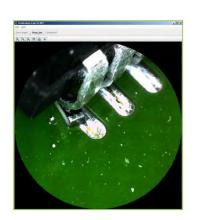
#### lifted






#### lifted





### solder ball / short



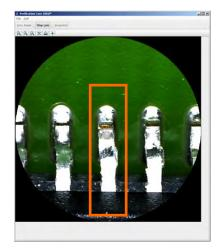




# VinCam - Advantage of the camera rotation angle position

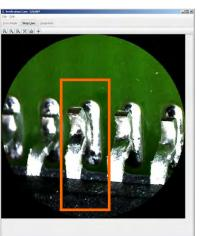
- Camera position 180°
  - IC lead OK?





- Camera position 120°
  - Lifted lead!







# VinCam orientation and view of monitor display

Rotation of the camera image on the LCD monitor so that the view on the monitor shows the real orientation of the PCB (always from the front)







# VinCam - interface to AOI repair station

#### Interface to AOI / Verification- and classification station

- Operator is using AOI rep.-station in the same way like in front of an installation of VinCam-systems
- Automatically positioning of VinCam (synchron to AOI-Rep.-station)
- Ethernet to connect to the repair station required

#### Keypad option

- in addition, a manual positioning of the camera is possible
  - X / Y / Phi / Z
  - Fast Phi positioning in 45 ° increments or
  - fine positioning in small degree increments
- Saving (bitmap files) of current view with one key
- Key "back to origin position" after manual movment
- Key to drive camera to "park position"



# VinCam – MOI-funktion (Manual Opt. Insp.)

- Storable tables of coordinates
  - manually editing the table
  - Reading Excel files (. Csv)
  - Teaching positions using the keypad
- Forward, reverse or first position
  - Keypad buttons provides operation in the MOI mode for the leap to the individual positions



# VinCam – Types (dimensions)

Order Code	Description
VinCam II <b>S</b>	Small size; traveling distance X-axis= <b>360mm</b> , Y-axis = <b>320mm</b> Machine dimension: L= <b>700mm</b> , D(T)= <b>1200mm</b> , H=370mm
VinCam II <b>M</b>	Mid size; traveling distance X-axis= 420mm, Y-axis = 320mm  Machine dimension: L=780mm, D(T)=1200mm, H=370mm
VinCam II MD	Mid size; traveling distance X-axis= <b>420mm</b> , Y-axis = <b>480mm</b> , <b>Dual lane</b> Machine dimension: L= <b>780mm</b> , D(T)= <b>1360mm</b> , H=370mm
VinCam II <b>L</b>	Large size; traveling distance X-axis= <b>500mm</b> , Y-axis = <b>480mm</b> Machine dimension: L= <b>900mm</b> , D(T)= <b>1360mm</b> , H=370mm
VinCam II <b>C</b>	Customized size; traveling distance X-axis=mm, Y-axis =mm  Machine dimension: L=mm, D(T)=mm, H=370mm




# VinCam production @ ACHAT Engineering

#### Assembly X/Y-Portal



#### Camera head (Z, Phi)





# ACHAT5 Product groups

#### **Board handling**





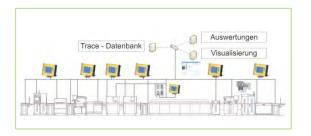
#### Inspection





#### Traceability








# **ACHAT Engineering GmbH**

#### Agate Geode (logo-inspiration)



#### Achat5

- Automation
- Customzing
- Handling
- AOI-options
- Traceability
- disciplines at only one stop
- Achat Engineering GmbH
   Marie-Curie-Str. 3c
   38268 Lengede

